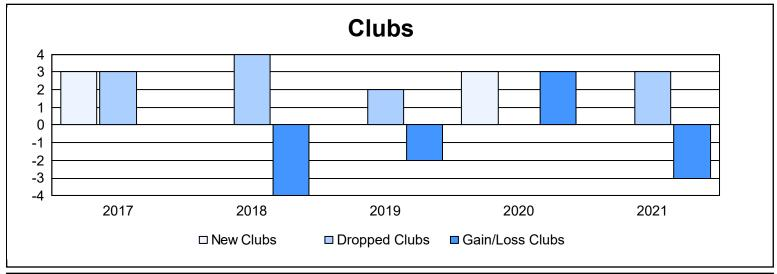
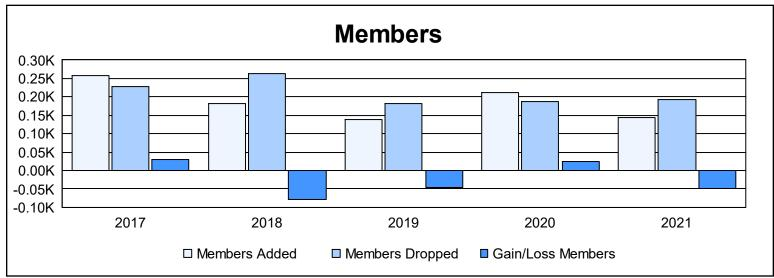
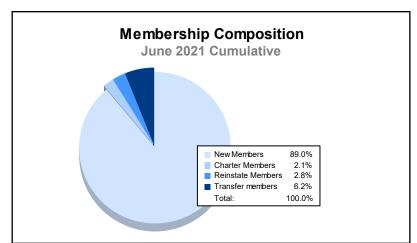
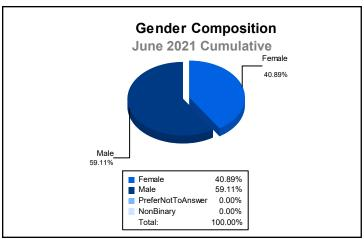
District 2 X2 As of June 2021 Cumulative

Year	New Clubs	Dropped Clubs	Gain/ Loss Clubs	New Members	Charter Members	Reinstate Members	Transfer Members	Total Member Added	Total Members Dropped	Gain/ Loss Members
2016-2017	3	3	0	176	64	7	10	257	227	30
2017-2018	0	4	-4	168	2	8	5	183	263	-80
2018-2019	0	2	-2	124	0	6	8	138	183	-45
2019-2020	3	0	3	96	107	5	5	213	188	25
2020-2021	0	3	-3	129	3	4	9	145	193	-48
Average	1	2	-1	139	35	6	7	187	211	-24









MBR0065 Page 2 of 2 6/7/2022 2:06:48PM